Tracker Tool

Jim Hopper
Delivery Support Manager
(Million Meals)

We're supporting MILLION MEALS

SCHOOL FOOD TRUST
Eat Better Do Better

What is the tracker tool?

Tracking take up of school meals

The Million Meals "Tracker tool" helps you to track changes in the take up of school meals. You can record of the number of pupils eating a school meal each day or each week, and see how take up is changing on a simple graph. You can set goals for the level of take up that you would like to achieve in your school and plot your progress against the goals.

We're supporting MILLION MEALS

SCHOOL FOOD TRUST
Eat Better Do Better

Why use it?

The Government has included school meal take up as an indicator of healthy eating amongst children of school age (National Indicator Set: NI 52 – take up of school lunches). From April 2009, local authorities (LAs) have been required to provide information not only for their own catering or contracted services but for all schools across the LA. Our tool uses the NI 52 method for calculating take up, so if you get a request for your school's take up data from the LA, you can use the tracker tool percentage take up value to give to the LA.

On-line Data Tool

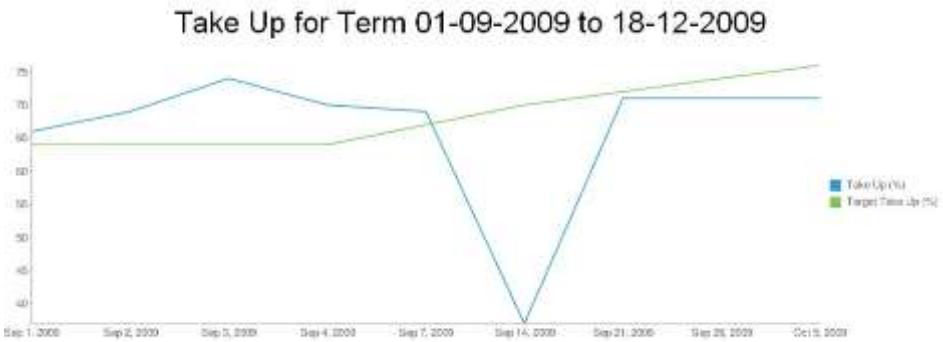

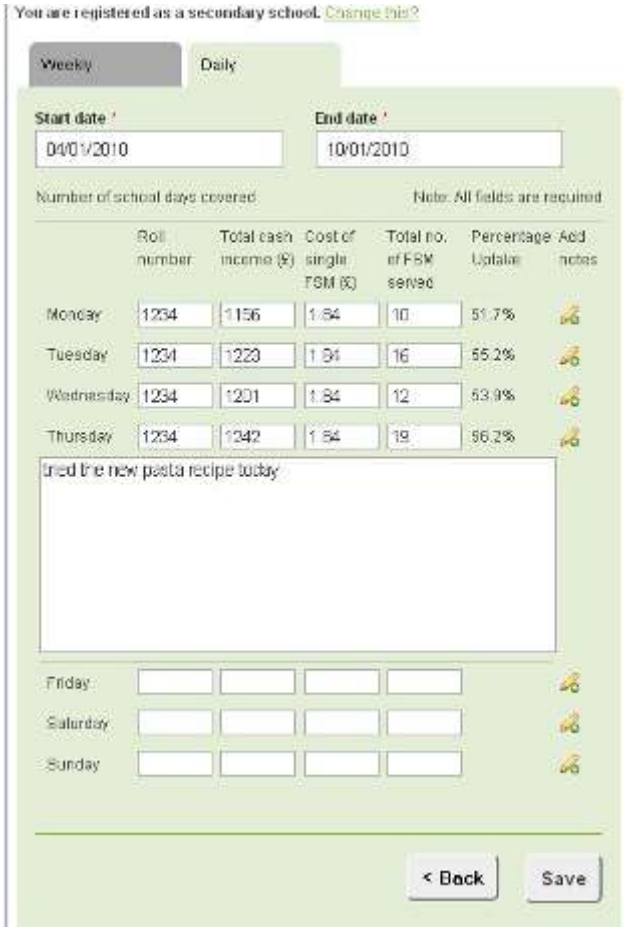

We're supporting MILLION MEALS

SCHOOL FOOD TRUST
Eat Better Do Better

Term specific

TERM

Please select a date.

Please select a date.

Go to your saved project | < Back | Save term

Term	Start	End	Add / Edit data
TERM 1	Tue, 1 Sep 2009	Thu, 31 Dec 2009	Click here.
TERM 2	Mon, 5 Apr 2010	Fri, 23 Jul 2010	Click here.
TERM 3	Enter term start and end dates in order to submit data for this term.		

< Back

We're supporting MILLION MEALS

SCHOOL FOOD TRUST
Eat Better Do Better

Term Globals

Primary

Term Globals

Total number registered for Free School Meal
123

Roll Number
1453

Save

Week 1 Start: Mon, 5 Apr 2010 End: Fri, 9 Apr 2010 Add Data	**Week 2** Start: Mon, 12 Apr 2010 End: Fri, 16 Apr 2010 Add Data	**Week 3** Start: Mon, 19 Apr 2010 End: Fri, 23 Apr 2010 Add Data
Week 4 Start: Mon, 26 Apr 2010 End: Fri, 30 Apr 2010 Add Data	**Week 5** Start: Mon, 3 May 2010 End: Fri, 7 May 2010 Add Data	**Week 6** Start: Mon, 10 May 2010 End: Fri, 14 May 2010 Add Data
Week 7	**Week 8**	**Week 9**

Secondary

Term Globals

Cost of a single Free School Meal (£)
1.90

Total number registered for Free School Meal
132

Roll Number
1453

Save

Week 1 Start: Mon, 5 Apr 2010 End: Fri, 9 Apr 2010 ✔ Add Data	**Week 2** Start: Mon, 12 Apr 2010 End: Fri, 16 Apr 2010 ✔ Add Data	**Week 3** Start: Mon, 19 Apr 2010 End: Fri, 23 Apr 2010 Add Data
Week 4 Start: Mon, 26 Apr 2010 End: Fri, 30 Apr 2010 Add Data	**Week 5** Start: Mon, 3 May 2010 End: Fri, 7 May 2010 Add Data	**Week 6** Start: Mon, 10 May 2010 End: Fri, 14 May 2010 Add Data
Week 7	**Week 8**	**Week 9**

Weekly or Daily info Primary

Weekly | Daily

Start date 05/04/2010

End date 09/04/2010

Roll number 1453

Number of school days covered 5

Total Paid school lunches served

Total FSM school lunches served

< Back | Save | Add notes

Weekly | Daily

Start date 05/04/2010

End date 09/04/2010

Number of school days covered

Note: All fields are required

	Roll number	Total lunches paid	Total lunches FSM	Percentage take up	Add notes
Monday	1453				
Tuesday	1453				
Wednesday	1453				
Thursday	1453				
Friday	1453				

< Back | Save

SCHOOL FOOD TRUST
Eat Better Do Better

Weekly or Daily info Secondary

Weekly | Daily

Start date: 14/09/2009

End date: 18/09/2009

Roll number: 1435

Cost of a single Free School Meal (£): 1.9

Total number of FSM served:

Number of school days covered: 5

Lunch time cash income (£):

Morning cash income (£):

Percentage of food served at morning break that is considered to form part of school lunch provision (%): 0

Total cash income (£):

< Back | Save | Add notes

Weekly | Daily

Start date: 14/09/2009

End date: 18/09/2009

Number of school days covered

Note: All fields are required

	Roll number	Cost of single FSM (£)	Total cash income (£)	Total no. of FSM served	Percentage take up	Add notes
Monday	1435	1.9				
Lunch time cash income (£)						
Morning cash income (£)						
Percentage of food served at morning break that is considered to form part of school lunch provision (%)			0			
Tuesday	1435	1.9				
Wednesday	1435	1.9				
Thursday	1435	1.9				
Friday	1435	1.9				

< Back | Save

Graphs

Meal Data Graph

Click here for embed code

Print Version

Add a new goal

You have not recorded any Goals yet.

You can add a new goal here

Meal Data Graph

Click here for embed code

Print Version

Add a new goal

Add a new goal

Your goals

Target date	Goal (%)	Options
07/09/2009	67%	
14/09/2009	70%	
05/10/2009	76%	
20/11/2009	65%	

We're supporting 1 MILLION MEALS

SCHOOL FOOD TRUST
Eat Better Do Better

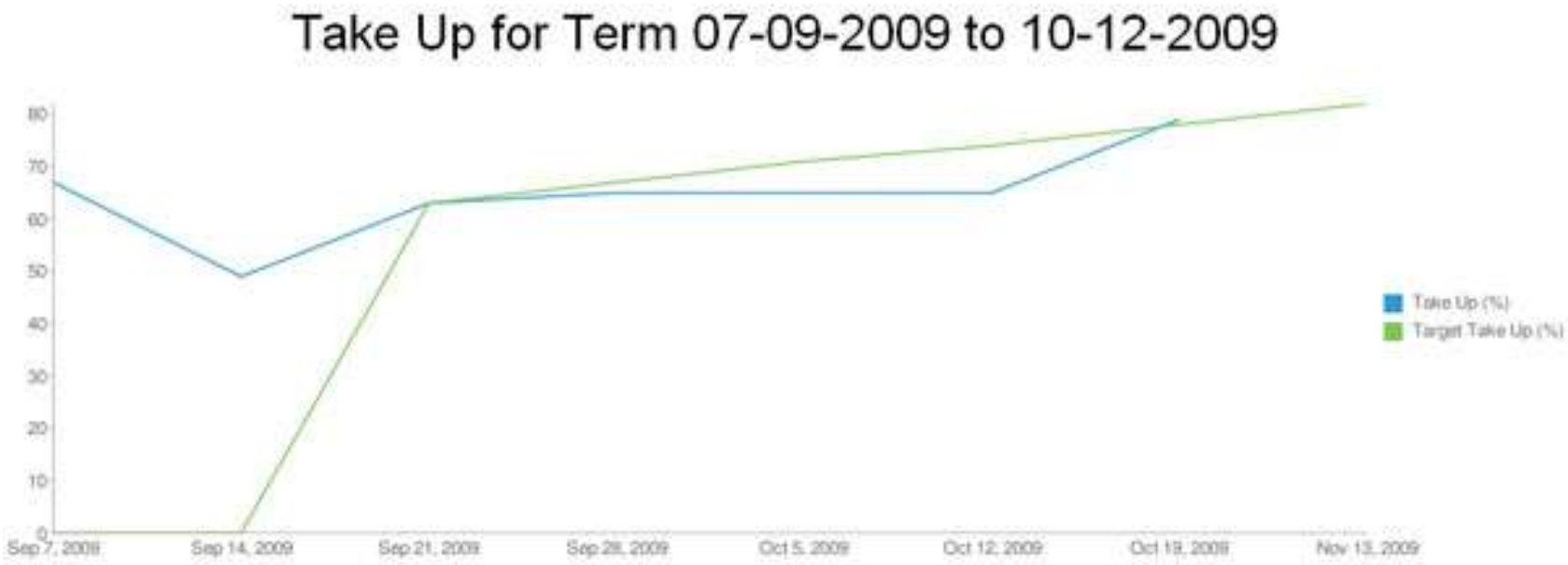

SCHOOL FOOD TRUST
Eat Better Do Better

Role of Honour

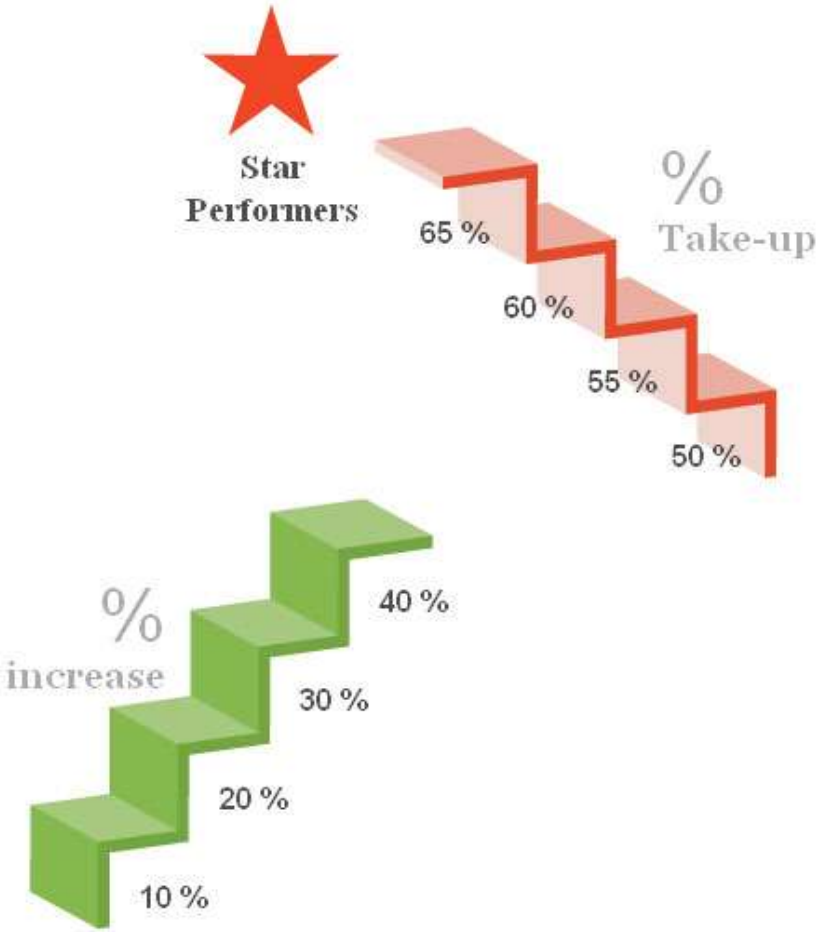

We're supporting MILLION MEALS

SCHOOL FOOD TRUST
Eat Better Do Better

Any questions?

Contact

- **Mark Shearer**
  Digital Engagement Manager
- **School Food Trust**
  GH1 Moorfoot
  Sheffield
  S1 4PQ
- **Tel: 0114 259 1323**
  Fax: 0114 259 1291

We're supporting 1 MILLION MEALS

SCHOOL FOOD TRUST
Eat Better Do Better